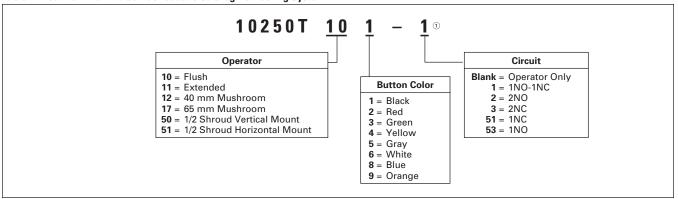
FAT•N

March 2008

10250T Series, Catalog Number Structure


Catalog Number Structure

Table 47-256. Non-illuminated Pushbuttons Catalog Numbering System



① Add X at end of Catalog Number to receive parts assembled from factory.

Table 47-257. Illuminated and Non-illuminated Push-Pulls Catalog Numbering System



② Add X at end of Catalog Number to receive parts assembled from factory.

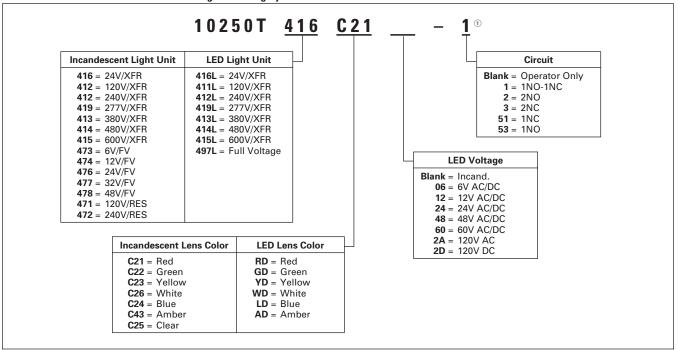
17

March 2008

Pushbuttons & Indicating Lights 30.5 mm Heavy-Duty Watertight/Oiltight

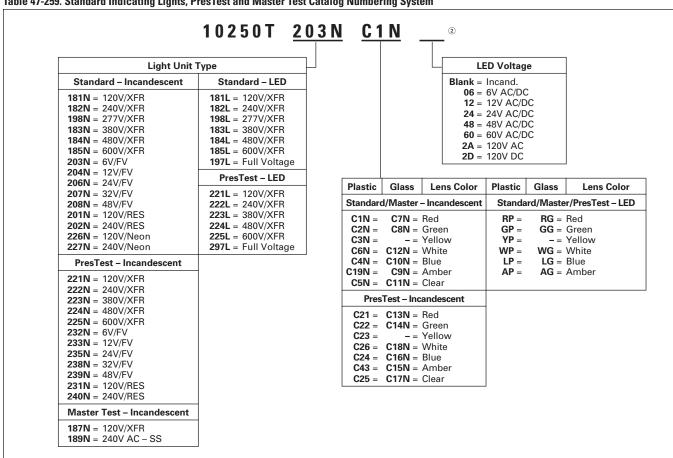
10250T Series, Catalog Number Structure

Table 47-258. Illuminated Pushbuttons Catalog Numbering System



① Add X at end of Catalog Number to receive parts assembled from factory.

Table 47-259. Standard Indicating Lights, PresTest and Master Test Catalog Numbering System



② Add X at end of Catalog Number to receive parts assembled from factory.



March 2008

Pushbuttons & Indicating Lights 30.5 mm Heavy-Duty Watertight/Oiltight

10250T Series, Assembled Devices — Push-Pull Units

Push-Pull Units

- Two- and Three-Position
- Non-illuminated

Table 47-187. 2-Position Push-Pull Units — UL (NEMA) Type 3, 3R, 4, 4X, 12, 13

	Operator Posi	tion ^①	Button Type/Color 2	Push-Pull		Contact	Mounting	Location
	Pull	Push				Price		В
				Number	U.S. \$			
2-Position Maintained Push, Maintained	Pull							
	O X	X O	40 mm/Red	10250T5 <u>B62</u> -1X		1NO 1NC	• •	علم
CO	O X	X O	40 mm Engraved EMERG. STOP/Red	10250T5 <u>B63</u> -1X		1NO 1NC		ملع
401g	O X	X O	65 mm Alum. Engraved EMERG. STOP/Red	10250T5 <u>J63</u> -1X		1NO 1NC		مله
DEPA STOP	O X	X O	65 mm Alum. Engraved EMERG. STOP/Red Special Security Jumbo Mushroom Head			1NO 1NC		مله

Table 47-188. 3-Position Pull-Pull Units — UL (NEMA) Type 3, 3R, 4, 4X. 12. 13

Operator Position	1)		Button Type/Color ②	Push-Pull		Contact	Mounting	Location
Pull	Intermediate	Push		Catalog	Price	Туре	Α	В
				Number	U.S. \$			
-Position Maintaine	Push, Momentary Pull	•	*	•			•	
			40 mm/ Black	10250T9 <u>B60</u> -3X				
X	0	0	40 mm/Red	10250T9 <u>B62</u> -3X		1NC	ملہ	
Х	X	0	40 mm Engraved EMERG. STOP/Red	10250T9 <u>B63</u> -3X		1NC		علم
3-Position Momentary	Push, Momentary Pull	•	•	1		'	•	•
Х	0	0	40 mm/Black	10250T4 <u>B60</u> -3X		1NC	- 1 -	
X	X	0	40 mm/Red	10250T4 <u>B62</u> -3X		1NC	مله	-0-1-0-
0	0	X	40 mm/Black	10250T10B60-1X		1NO	1	
X	0	0	40 mm/Red	10250T10B62-1X		1NC	0 0	ملہ

① X = closed circuit, O = open circuit.

Table 47-189. Button and Color Selection Table

Standard — 40 mm	Color		Catalog Number	Price U.S. \$	Jumbo Mushroom Head ^③ (Anodized) Aluminum — 65 mm	Color	Suffix Code	Catalog Number	Price U.S. \$
00	Red Red (EMERG. STOP) Green Black Blue	B62 B63 B61 B60 B64	10250TB62 10250TB63 10250TB61 10250TB60 10250TB64			Red Red (EMERG. STOP) Green Black Yellow	J62 J63 J61 J60 J64	10250TJ62 10250TJ63 10250TJ61 10250TJ60 10250TJ64	

³ Anodized aluminum head is not suitable for use in ultraviolet light applications.

 Accessories
 Pages 47-155 – 47-156

 Dimensions
 Pages 47-160 – 47-162

 Enclosures
 Pages 47-153 – 47-154

 Legend Plates
 Pages 47-151 – 47-152

 Discount Symbol
 1CD1C

② To order different type or color buttons, substitute the underlined characters with appropriate Suffix Code from the table below. Example: 10250T5B64-1X.

Pushbuttons & Indicating Lights 30.5 mm Heavy-Duty Watertight/Oiltight

FAT-N

March 2008

10250T Series, Assembled Devices — Illuminated Push-Pull Units

Illuminated Push-Pull Units

- LED or Incandescent
- Full Voltage, Resistor or Transformer Type
- Two-Position Maintained



2-Position Push-Pull Operator with Red Button (Standard) and Full Voltage Light Unit

Table 47-190. 2-Position Illuminated Maintained Push, Maintained Pull — UL (NEMA) Type 3, 3R, 4, 4X, 12, 13

Operator Positio	n ①	Lamp	Туре	Voltage	Red Standard Push-P	ull ②	Contact Mounting		Location	LED/Lamp
Maintained — Pull	Maintained — Push				Catalog Number	Price U.S. \$	Туре	Α	В	Number
0	Х	LED	Full Voltage	24V AC/DC	10250T597L <u>RD</u> 24-1X		1NO			Bayonet
X	0			120V AC/DC	10250T597LRD2A-1X		1NC	0 0	-0-1-0-	Base
			Transformer	24V AC	10250T589L <u>RD</u> 06-1X				3 1 3	
				120V AC	10250T563L <u>RD</u> 06-1X					
0	Х	Incandescent	Full Voltage	24V AC/DC	10250T579 <u>C47</u> -1X		1NO	L_		#757
X	0		Resistor	120V AC/DC	10250T580 <u>C47</u> -1X		1NC	0 0	-0_1-0-	120MB
			Transformer	24V AC	10250T589 <u>C47</u> -1X					#755
				120V AC	10250T563 <u>C47</u> -1X					

① X = closed circuit, O = open circuit.

Table 47-191. Lens and Color Selection Table

Туре	Lens Color	Incand. Suffix Code	LED Suffix Code	Catalog Number	Price U.S. \$
Standard – 40 mm	Red Red (EMERGENCY STOP) Green Blue Amber White Clear	C47 C53 C48 C49 C50 C51	RD ED GD LD AD WD CD	10250TC47 10250TC53 10250TC48 10250TC49 10250TC50 10250TC51 10250TC52	
Side-Lighted Aluminum – 40 mm ③	Red Red (EMERGENCY STOP) Green Blue Amber Yellow White Clear	C57 C63 C58 C59 C64 C60 C61	RS ES GS LS AS YS WS CS	10250TC57 10250TC63 10250TC58 10250TC59 10250TC64 10250TC60 10250TC61 10250TC61	
Aluminum Transparent Center – 40 mm ³	Red Green Amber	C65 C66 C67	RH GH AH	10250TC65 10250TC66 10250TC67	

³ Clear anodized aluminum and colored lens.

 Dimensions
 Pages 47-160 – 47-162

 Enclosures
 Pages 47-153 – 47-154

 Legend Plates
 Pages 47-151 – 47-152

Replacement

Lamps/LEDs Page 47-157
Discount Symbol 1CD1C

47

^② To order different type or color lens, substitute the underlined characters with appropriate Suffix Code from table below. Example: 10250T579<u>C63</u>-1X. For LEDs with different voltages see ordering example on Page 47-131.



March 2008

Pushbuttons & Indicating Lights 30.5 mm Heavy-Duty Watertight/Oiltight

10250T Series, Assembled Devices — Illuminated Push-Pull Units

Illuminated Push-Pull Units (Continued)

- LED or Incandescent
- Full Voltage, Resistor or Transformer Type
- Three-Position Momentary



3-Position Push-Pull Operator with Red Button (Standard) and Transformer Light Unit

Table 47-192. 3-Position Illuminated Momentary Push, Momentary Pull — UL (NEMA) Type 3, 3R, 4, 4X, 12, 13

Operator Positi	Operator Position ①		Lamp	Туре	Voltage	Red Standard Push-Pull ②		Contact Type	Mounting Location		LED/ Lamp
Momentary — Pull	Maintained — Intermediate	Momentary — Push				Catalog Number	Price U.S. \$		Α	В	Number
			LED	Full Voltage	24V AC/DC	10250T1097L <u>RD</u> 24-1X					Bayonet Base
0	0	×			120V AC	10250T1097LRD2A-1X		1NO			
O X	ő	X O		Trans- former	24V AC	10250T1089LRD06-1X		1NC		ملہ	
					120V AC	10250T1063L <u>RD</u> 06-1X					
				Full Voltage	24V AC/DC	10250T497L <u>RD</u> 24-3X					Bayonet Base
X	0	0			120V AC	10250T497L <u>RD</u> 2A-3X		1NC	ملہ		
X X	O X	0		Trans- former	24V AC	10250T489L <u>RD</u> 06-3X		1NC	<u> </u>	مله	
					120V AC	10250T463L <u>RD</u> 06-3X					
			Incan- descent	Full Voltage	24V AC/DC	10250T1079 <u>C47</u> -1X					#757
0	О	×		Resistor	120V AC	10250T1080 <u>C47</u> -1X		1NO			120MB
X	Ö	X O		Trans- former	24V AC	10250T1089 <u>C47</u> -1X		1NC	5 6	مله	#755
					120V AC	10250T1063 <u>C47</u> -1X					
				Full Voltage	24V AC/DC	10250T479 <u>C47</u> -3X					#757
X	0	0		Resistor	120V AC	10250T480 <u>C47</u> -3X		1NC	ملہ		120MB
X X	O X	0		Trans- former	24V AC	10250T489 <u>C47</u> -3X		1NC	<u> </u>	ملہ	#755
					120V AC	10250T463 <u>C47</u> -3X					

① X = closed circuit, O = open circuit.

Additional Light Units . . . Page 47-131

Dimensions Pages 47-160 – 47-162

Enclosures Pages 47-153 – 47-154

Legend Plates Pages 47-151 – 47-152

Replacement

Lamps/LEDs Page 47-157
Discount Symbol 1CD1C

② To order different type or color lens, substitute the underlined characters with appropriate Suffix Code from table on the bottom of Page 47-126. Example: 10250T1079<u>C53</u>-1X. For LEDs with different voltages see ordering example on Page 47-131.

Pushbuttons & Indicating Lights 30.5 mm Heavy-Duty Watertight/Oiltight



10250T Series, Assembled Devices — Illuminated Push-Pull Units & Potentiometers

March 2008

Illuminated Push-Pull Units (Continued)

- LED or Incandescent
- Full Voltage, Resistor or Transformer Type
- Three-Position Maintained Push, Momentary Pull



3-Position Push-Pull Operator with Red Button (Standard) and Full Voltage Light Unit

Table 47-193. 3-Position Illuminated Maintained Push, Momentary Pull — UL (NEMA) Type 3, 3R, 4, 4X, 12, 13

Operator Position ①			Lamp Type Voltage Red Standard		age Red Standard Push-Pull 2		Contact			LED/	
Momentary — Pull	Maintained — Intermediate	Maintained — Push				Catalog Number	Price U.S. \$	Туре	Α	В	Lamp Number
			LED	Full	24V AC/DC	10250T997LRD24-3X					Bayonet
X	О	О		Voltage	120V AC	10250T997LRD2A-3X		1NC	علم		Base
X	X	0		Trans-	24V AC	10250T989LRD06-3X		1NC		ملہ	
				former	120V AC	10250T963L <u>RD</u> 06-3X					
			Incan- descent	Full Voltage	24V AC/DC	10250T979 <u>C47</u> -3X					#757
X X	O X	0		Resistor	120V AC	10250T980 <u>C47</u> -3X		1NC 1NC	علم		120MB
^	_ ^			Trans-	24V AC	10250T989 <u>C47</u> -3X		INC		ملہ	#755
				former	120V AC	10250T963 <u>C47</u> -3X					

① X = closed circuit, O = open circuit.

Potentiometers

Table 47-194. Potentiometer with Knob and Standard Dial Plate — Linear Type ±10% — UL (NEMA) Type 3, 3R, 4, 12, 13

Vertical or Horizontal One-Hole Mounting	Potentiometer Ohms	2 Watt (60V Max.) S Potentiometer with Aluminum Dial Plate	Standard	Dimensions in Inches (mm)			
		Catalog Number	Price U.S. \$				
With Standard Aluminum Dial Plate	1000 2500 5000 10000 25000 50000 Operator Only [®] Alternative — Black Plastic Large Legend with Standard Markings	10250T331 10250T332 10250T338 10250T333 10250T334 10250T335 10250T330 E34LP99		Large Dial Plate 1.88 (47.8) (27.7) (25.4) Std. Dial Plate (23.9) (23.9) (23.9) (23.9) (23.9) (23.9) (23.9) (23.9) (23.9) (23.9)			

³ Large dial plate with space for legend is available at no charge. To order, add suffix 36 to Catalog Number. Example: 10250T33136. To order separately, see footnote 4 below.

 Accessories
 Pages 47-155 – 47-156

 Additional Light Units
 Page 47-131

 Dimensions
 Pages 47-160 – 47-162

 Enclosures
 Pages 47-153 – 47-154

 Legend Plates
 Pages 47-151 – 47-152

 Replacement
 Lamps/LEDs
 Page 47-157

 Discount Symbol
 1CD1C

17

② To order different type or color lens, substitute the underlined characters with appropriate Suffix Code from table on the bottom of Page 47-126. Example: 10250T979<u>C53</u>-3X. For LEDs with different voltages see ordering example on Page 47-131.

Large dial plate has space at top for 15 letters. 3/32 inch high. For custom stamped legend plates, order legend plate as separate item 10250TR30 and specify stamping.

[§] For use with commercially purchased potentiometers having shaft dimensions per dimension drawing on Page 47-161.